What is ntop?

ntop is an open source network monitor. It collects information about the protocols used and hosts present on a network for display. ntop doesn't use snmp - it's not a device centric view of the network. Instead ntop actually processes the network packets directly.

While the processing of individual packets requires a lot more computer resources than just reading counters from devices such as routers, this gives much more detailed information - for example ntop sees the actual web server request instead of just that there was traffic on port 80. On the minus side, it's pretty easy to exceed the processing power of the low end machine typically available for ntop. An ISP using ntop to monitor a couple of T3s needs a FAST computer and A LOT of memory.

ntop also requires access to the physical network (either directly via a network card or indirectly via a netFlow/sFlow probe). This limits ntop's (usefullness|ability) to work across sites.

ntop doesn't care about the lowest (layer 1 or wire) layer. It leaves dealing with that to a library, libpcap, which hides most of that. ntop is designed as a hybrid packet analyzer, not a pure Ethernet analyzer (layer 2) nor a pure TCP/IP analyzer (layer 3).

ntop gets the data at the layer 2 (frame) level, which could be Ethernet or another protocol. Beyond Ethernet, ntop has minimal smarts about FDDI, PPP, RAW and TOKEN-RING frames. That is, at least enough for some basic counts or to extract the (layer 3) TCP/IP data in side.

ntop doesn't do a good job of showing multiple 'networks' - it's really focused on aggregating a picture of a single network. And for drilling down into that picture and presenting data recorded over long periods of time.

How can I store data between ntop runs?

Bluntly, you can't.

ntop uses it's rrd databases as the ONLY persistent storage. The data presented on the ntop web pages – other than the rrd based graphs – are generated from memory based tables and counters. When ntop restarts, that data is gone.

You can use the data extract facilities (Admin | Data Dump) to pull files of ntop's detailed counts on a periodic basis and pump those into say a mySQL database, but that's external to ntop. There are some scripts in the www directory, but they're unsupported.

Copyright Information

This document is copyright © 2003, by Burton M. Strauss III. It includes excerpts from the copyrighted man pages of the rrdtool software package.

Permission is granted for personal and non-profit usage/distribution, provided 1) no alterations are made to the document and 2) this copyright notice is retained.

What is RRD?

RRD stands for 'round-robin database". It is a special type of database designed for holding sequences of information over periods of time, without growing in size.

Rrdtool is a tool for manipulating RRDs. The home page for rrdtool is at <u>http://people.ee.ethz.ch/~oetiker/webtools/rrdtool/</u>

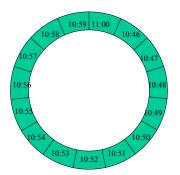
What do they do? Well, suppose you want to compute the average of the traffic to your web site for the last fifteen minutes.

If you record the data each	10:45	1.00 MB
minute and save it in a	10:46	1.02 MB
traditional database it looks	10:47	0.27 MB
like this:		
	11:00	0.54 MB

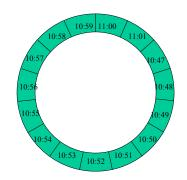
While you have the data to compute the total, the database grows in size forever. And all you really need are the last 15 values...

Certainly, you can create a purge routine and periodically remove the old data. But this type of constantly growing SQL database – even with a prune process – will require reorganization and rebuilds over time.

Suppose you had some kind of data structure where the last value was thrown away each time you added a new one – in Computer Science terms, a 'ring buffer'. Something that looks like this:



When it comes time to store the 11:01 value, you overlay the 10:46 value:



Copyright Information

This document is copyright © 2003, by Burton M. Strauss III. It includes excerpts from the copyrighted man pages of the rrdtool software package.

Permission is granted for personal and non-profit usage/distribution, provided 1) no alterations are made to the document and 2) this copyright notice is retained.

At any time, you still have the last 15 values. That - slightly simplified - is an RRD. The benefit is that your database never grows in size. The down side is that everything else in your history is gone - if your needs ever change, tough.

The ring buffers are called round-robin archives or RRAs. The RRA actually stores the RATE (bits per second), so the 10:47 value of 0.27 Megabytes is $0.27 \times 1024 \times 1024 \times 8 / 60$ or 37748.736 (bits per second). But it functions just like the rings described above.

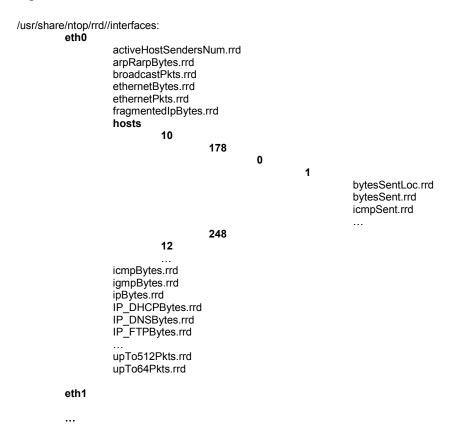
ntop uses RRDs to store data over long periods of time. Separate files are created for each counter, in a structure that reflects the interfaces and hosts ntop sees. The specifics of what's recorded – interfaces or not, hosts or not, etc. is controlled by switches on the ntop rrd plugin.

If, for example, ntop's data (-p) is stored in /usr/share/ntop, then the rrd files will be in subdirectories under /usr/share/ntop/rrd/:

Graphics – used as a work area

Flows – used to store counters for packet flows into the plugins Interfaces – subdirectories by interface name (e.g. eth0, sis0, Netflow-Device) hold the detailed counters for the interface itself and for the hosts seen on that interface.

For example:



There are many, many different counters that will appear if at least one packet is seen. For example, a host that never sends an ARP message will never have the arpRarpBytes.rrd counter.

To provide long term storage, ntop uses three interlocking rings. If you look at the ntop rrd plugin page, "RRD Preferences", you'll see the parameters for configuring the rings:

the second s	ntop! - Microsoft Internet Explorer	A.
	🖹 🕼 🏠 🔎 Seerch 🌟 Fancetes 🜒 Necka 🚱 🗇 🐁 🔟 - 📾 🍪 🧏	
and the second s		
and the second second second second	ger gebrway. 2w ha net :3000 🚽 🖸 🖉 🖓 Runghu 🏠 👘	60
Google +	💌 🏟 Search Web 🔗 🧔 🥥 🥹 PageRad 🕙 🖌	
. nos 🗀 Domains 🔓	a email 🖆 Internet 🔁 JobSearch 🚞 news 🤤 ntop 🦳 Search 🚔 Weather 🕘 ZWire 🕘 HomeSeer 🕘 Where's George 🕑 World Clock	
	About Total Received Sent Stats IP Traffic IP Protos Admin (C) 1990-2003 - L. Desi Switch NIC Dump Data Log ChangeFilter @ Reset Stats @ Users @ URLs @ Shutdown @	
	RRD Preferences	0
Dump Interval	300 seconds Epecifies how often data is stored permanently.	
Dump Hours	72 Bpecifies how many hours of 'interval' data is stored permanently.	
Dump Days	9D Specifies how many slays of hourly data is stored permanently.	
Dump Months	36 Specifies how many months of daily data is stored permanently.	
	WARNING: Changes to the above values will ONLY affect NEW inde	
Data te Dump	Flows Hosts Matrix	
RRD Detail	O Low O Medium @ Ful	
RRD Files Path	Ausr/share/http:/rtd NOTE: The mt files will be in a subdirectory structure, e.g. Ausr/share/http:/mt/interfaces/interface-name/12/039/98/198/nonce.nd to limit the number of files per subdirectory.	
	number of thes per subgractory.	

The configuration identifies how often and how much data is stored 'permanently':

Dump Interval	Specifies how often data is stored.
Dump Hours	Specifies how many hours of 'interval' data are stored.
Dump Days	Specifies how many days of hourly data are stored.
Dump Months	Specifies how many months of daily data are stored.

These four items define three interlocking rings. If you look ntop's log, you will see the rrd create line:

```
RRD: rrdtool create --start now-1 file --step 300
DS:counter:COUNTER:300:0:12500000
RRA:AVERAGE:0.5:1:864
RRA:MIN:0.5:1:72
RRA:MAX:0.5:1:72
RRA:AVERAGE:0.5:12:2160
RRA:AVERAGE:0.5:288:1080
```

This is all described on the man page for rrdcreate (man rrdcreate):

DS:ds-name:DST:heartbeat:min:max

running update.

A single RRD can accept input from several data sources (DS). (e.g. Incoming and Outgoing traffic on a specific communication line). With the DS configuration option you must define some basic properties of each data source you want to use to feed the RRD. ds-name is the name you will use to reference this particular data source from an RRD. A ds-name must be 1 to 19 characters long in the characters [a-zA-ZO-9]. DST defines the Data Source Type. See the section on "How to Measure" below for further insight. The Datasource Type must be one of the following: . . . COUNTER is for continuous incrementing counters like the InOctets counter in a router. The COUNTER data source assumes that the counter never decreases, except when a counter overflows. The update function takes the overflow into account. The counter is stored as a per-second rate. When the counter overflows, RRDtool checks if the overflow happened at the 32bit or 64bit border and acts accordingly by adding an appropriate value to the result. . . . heartbeat defines the maximum number of seconds that may pass between two updates of this data source before the value of the data source is assumed to be *UNKNOWN*. min and max are optional entries defining the expected range of the data supplied by this data source. If min and/or max are defined, any value outside the defined range will be regarded as *UNKNOWN*. If you do not know or care about min and max, set them to U for unknown. Note that min and max always refer to the processed values of the DS. For a traffic-COUNTER type DS this would be the max and min data-rate expected from the device. If information on minimal/maximal expected values is available, always set the min and/or max properties. This will help RRDtool in doing a simple sanity check on the data supplied when

So "DS:counter:COUNTER:300:0:12500000" means we're defining a 'data source', named 'counter', which can go no more than 300 seconds between data points (otherwise they're 'unknown') and can have values from 0..12,500,000.

Our dump interval parameter indicates how frequent the slots in the ring are. The default is 300 seconds (5 minutes). This is both the –step value and the heartbeat in the DS definition.

Going back to the rrdcreate man page, we're defining three RRAs (ring buffers), according to this:

RRA:CF:xff:steps:rows
 The purpose of an RRD is to store data in the round robin
 archives (RRA). An archive consists of a number of data values
 from all the defined data-sources (DS) and is defined with an
 RRA line.

When data is entered into an RRD, it is first fit into time slots of the length defined with the -s option becoming a primary data point.

The data is also consolidated with the consolidation function (CF) of the archive. The following consolidation functions are defined: AVERAGE, MIN, MAX, LAST.

xff The xfiles factor defines what part of a consolidation interval may be made up from *UNKNOWN* data while the consolidated value is still regarded as known.

steps defines how many of these primary data points are used to build a consolidated data point which then goes into the archive.

rows defines how many generations of data values are kept in an RRA.

The first RRA, RRA: AVERAGE: 0.5:1:864 means we're going to store 864 rows of data. Each row is a consolidation of 1 primary point (or a 5 minute interval). That 864 number comes from creating enough entries to store the 'Dump Hours' requirement. The default is 72 hours of 5 minute intervals, meaning 864 slots.

The ring concept means that the 865th value overlays the 1st. You always have the most recent 864, never more or less - although when you first create the RRA at time t, the 863 values for times less than t are 'unknown'.

Now you can DO updates (man rrdupdate) at less than 300-second intervals (all the way down to 1 second), but RRD will just combine them into that 300-second interval... (this time quoting man rrdupdate):

The update function feeds new data values into an RRD. The data gets time aligned according to the properties of the RRD to which the data is written.

I *think* this means that if you do this:

rrdtool update ipbytes.rrd 887457267:10 rrdtool update ipbytes.rrd 887457268:10 rrdtool update ipbytes.rrd 887457269:10

rrdcreate will actually update whatever row the 300 second interval for 88745726x falls into with (10+10+10)/300s or 0.1/second... but I'm not 100% sure. Anyway, ntop isn't SUPPOSED to make more than one update per interval. So it's not SUPPOSED to matter.

While that MIN and MAX look odd, I think it's because they're 2nd order values - i.e. the minimum of the 72 hourly entries (I know I tried to change it and it screwed everything up).

The second RRA stores hourly data (i.e. the sum of 12 5 minute values, as always in an RRA, normalized to a 1 second rate). Based on 'Dump Days' (default 30), there are 30 * 24 or 720 slots in the second RRA.

The third RRA stores daily data (i.e. the sum of 24 hourly values, normalized to the 1 second rate). Based on 'Dump Months' (default 36), there are 36 * 30 or 1080 slots in the third RRA.

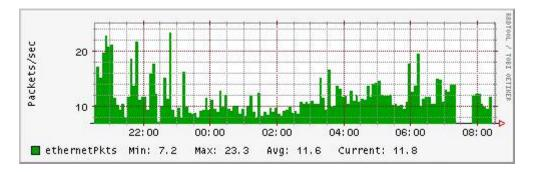
Suppose the slots	we record are:	Our data 'rows' are now (rer converts the absolute numbe second value):	
13:05	300 packets	13:05	1.0
13:10	300 packets	13:10	1.0
13:15	600 packets	13:15	2.0
13:20	Missing	13:20	-
13:25	450 packets	13:25	1.5
13:30	Missing	13:30	-
13:35	Missing	13:35	-
13:40	Missing	13:40	-
13:45	Missing	13:45	-
13:50	Missing	13:50	-
13:55	Missing	13:55	-
14:00	600 packets	14:00	2.0

And so on, for the full 864 rows at 5 minute intervals (72 hours).

The second RRA, is a roll up of each 12 primary points (e.g. 60 minutes or 1 hour), and there are 2160 (90 days) worth. We average the primary points and no more than 50% (0.5) can be missing... That value can cause data to be 'lost' between RRAs.

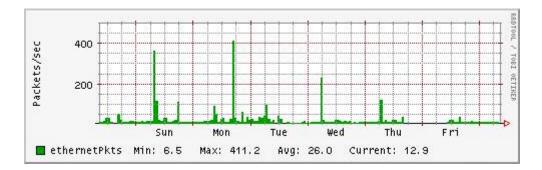
Continuing with our example, the 5 minute intervals shows $1.0 \ 1.0 \ 2.0 \ -1.5 \ ----$, representing 2250 packets. However, 7 – which is more than 50% - of the 12 data points are missing. So the 1-hour interval shows *'missing'* - and those 2250 packets are 'lost'.

So what about the graphs? Let's look at the same data from different rings.

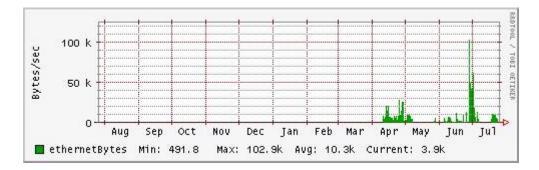


Although it's counter-intuitive (and AFAIK undocumented), rrdgraph does not use data from multiple RRAs in a single graph. From experimentation, it seems to pick the rrd that has the 'best' coverage. So say you're doing a 6-hour graph and have 3 hours of data in the 5 minute RRA and 4 hours of data in the 1 hour RRA. It will use the 4 hourly points.

So the single day graph, above is using the 5-minute interval data from the 1^{st} RRA. The weekly graph below – of the 'same' item – is using the hourly interval data from the 2^{nd} RRA.



And this third graph is using the daily data:



In the legends, the 'k', 'm' or 'g', as in 3.9k means what you think – 'kilo', 'mega' or 'giga' as in 3.9k = 3.9 * 1024 or 3993 bytes / second.

What data is Dumped into RRDs? Is there a list?

Nope. The authoritative list is the source – see the code. The routine is rrdMainLoop() in plugins/rrdPlugin.c, where you'll see the lists for the various types of dumps –

if(dumpHosts), if(dumpFlows), if(dumpInterfaces)and if(dumpMatrix), where you'll see the individual counters listed, such as

```
updateTrafficCounter(rrdPath, "pktDuplicatedAckSent", &el->pktDuplicatedAckSent);
updateTrafficCounter(rrdPath, "pktDuplicatedAckRcvd", &el->pktDuplicatedAckRcvd);
```

It's really not hard to figure them out – parse them into words at the capitals and apply a little knowledge of the various protocols (google for them by name if nothing else or use a reference book). So, for example, arpReplyPktsRcvd.rrd is

arp (which is a protocol) Reply Pkts (Packets) Rcvd (Received)

arpReplyPktsSent is

arp reply packets sent

etc.

So

If there's a specific one you can't figure out, grep in the source for the name, check the counter and see what it's counting...

```
$ grep --line-number arpReplyPktsSent plugins/*.[ch]
returns:
plugins/rrdPlugin.c: updateTrafficCounter(rrdPath, "arpReplyPktsSent",
&el->arpReplyPktsSent);
```

```
$ grep --line-number arpReplyPktsSent *.[ch]
returns
emitter.c:829: if(checkFilter(filter, "arpReplyPktsSent"))
emitter.c:830: wrtLlongItm(fDescr, lang, "\t", "arpReplyPktsSent", el-
>arpReplyPktsSent, ',', numEntries);
globals-structtypes.h:578: TrafficCounter arpReqPktsSent, arpReplyPktsSent,
arpReplyPktsRcvd;
pbuf.c:2537: if(srcHost != NULL) incrementTrafficCounter(&srcHost-
>arpReplyPktsSent, 1);
reportUtils.c:2006: if(el->arpReqPktsSent.value+el->arpReplyPktsSent.value+el-
>arpReplyPktsRcvd. value > 0) {
reportUtils.c:2038: formatPkts(el->arpReplyPktsSent.value)) < 0)</pre>
```

The key routines are usually pbuf (processes the packet buffer) and sessions (processes tcp/ip sessions). So, open up pbuf.c and look at line 2537...

The code really isn't THAT hard to read for this stuff - just ignore the C-ish stuff and read it in pseudo-English, checking against a protocol reference book if necessary.

So:

```
switch(eth type) {
        case ETHERTYPE ARP: /* ARP - Address resolution Protocol */
          memcpy(&arpHdr, p+hlen, sizeof(arpHdr));
          if(EXTRACT 16BITS(&arpHdr.arp pro) == ETHERTYPE IP) {
            int arpOp = EXTRACT 16BITS(&arpHdr.arp op);
            switch(arpOp) {
            case ARPOP REPLY: /* ARP REPLY */
              memcpy(&addr.s_addr, arpHdr.arp_tpa, sizeof(addr.s_addr));
              addr.s addr = ntohl(addr.s addr);
              dstHost = lookupHost(&addr, (u char*)&arpHdr.arp_tha, 0, 0,
actualDeviceId);
              memcpy(&addr.s addr, arpHdr.arp spa, sizeof(addr.s addr));
              addr.s addr = ntohl(addr.s addr);
              srcHost = lookupHost(&addr, (u char*)&arpHdr.arp sha, 0, 0,
actualDeviceId);
              if(srcHost != NULL)
incrementTrafficCounter(&srcHost->arpReplyPktsSent, 1);
             if(dstHost != NULL)
incrementTrafficCounter(&dstHost->arpReplyPktsRcvd, 1);
             /* DO NOT ADD A break ABOVE ! */
            case ARPOP REQUEST: /* ARP request */
```

Becomes

```
switch on EtherType (which is a field defined in the Ethernet protocol)
    if it's ARP REPLY
        (Have a source host)? increment traffic counter for arpReplyPktsSent
        (Have a destination host)? increment traffic counter for
        arpReplyPktsRcvd
        if it's ARP REQUEST (also fall in here from above because there's no
        break)
        (ARP REQUEST? and Have a source host?)? increment traffic counter for
        arpReqPktsSent
```

All the C you need to know is that switch(something) case value is like asking "Does 'something' have the value 'value'". And that 'break' means I'm done with that question, let's ask another...

Try it! You'll be surprised how easy it is to follow, especially in pbuf.c - which is long, but it's really just endless lists of "if something is this, do this and count that, otherwise if it's that, do this other thing, otherwise ..."

Dumping Data from an RRD

There is a dump option rrdtool, which dumps the contents of an RRD as an file in XML format:

\$ rrdtool dumprrd

Which gives an xml-like file as output. Be aware of some issues:

- The generated file does not conform to xml standards it's missing headers.
- No DTD is provided, although a seemingly workable one is available here: http://www.ee.ethz.ch/~slist/rrd-users/msg05412.html.
- The row time stamps are comments instead of data fields.

Past those issues, any tool capable of manipulating xml should find the dump files palatable. Here's a cut down example:

```
<!-- Round Robin Database Dump -->
<rrd>
<version> 0001 </version>
<step> 300 </step>
<!-- Seconds -->
<lastupdate> 1056806565 </lastupdate>
<!-- 2003-06-28 08:22:45 CDT -->
<ds>
```

```
<name> counter </name>
         <type> GAUGE </type>
         <minimal_heartbeat> 300 </minimal_heartbeat>
         <min> 0.000000000e+00 </min>
         <max> NaN </max>
         <!-- PDP Status -->
         <last_ds> UNKN </last_ds>
         <value> 5.280000000e+03 </value>
         <unknown sec> 0 </unknown sec>
</ds>
<!-- Round Robin Archives -->
<rra>
         <cf> AVERAGE </cf>
         <pdp_per_row> 1 </pdp_per_row>
         <!-- 300 seconds -->
         <xff> 5.000000000e-01 </xff>
         <cdp_prep>
                  <ds>
                            <value> NaN </value>
                            <unknown_datapoints> 0 </unknown_datapoints>
                  </ds>
         </cdp_prep>
         <database>
                  <!-- 2003-06-25 08:25:00 CDT / 1056547500 -->
                  <row>
                            <v> NaN </v>
                  </row>
                  <!-- 2003-06-26 08:10:00 CDT / 1056633000 -->
                  <row>
                            <v> 7.900000000e+00 </v>
                  </row>
         </database>
</rra>
<rra>
         <cf> MIN </cf>
         <pdp_per_row> 1 </pdp_per_row>
         <!-- 300 seconds -->
         <xff> 5.000000000e-01 </xff>
         <cdp_prep>
                  <ds>
                            <value> NaN </value>
                            <unknown_datapoints> 0 </unknown_datapoints>
                  </ds>
         </cdp_prep>
         <database>
                  <!-- 2003-06-28 02:25:00 CDT / 1056785100 -->
                  <row>
                            <v> 1.065000000e+01 </v>
                  </row>
         </database>
</rra>
<rra>
         <cf> MAX </cf>
         <pdp_per_row> 1 </pdp_per_row>
         <!-- 300 seconds -->
         <xff> 5.000000000e-01 </xff>
         <cdp_prep>
                  <ds>
                            <value> NaN </value>
                            <unknown_datapoints> 0 </unknown_datapoints>
                  </ds>
         </cdp_prep>
         <database>
                  <!-- 2003-06-28 02:25:00 CDT / 1056785100 -->
                  <row>
                            <v> 1.065000000e+01 </v>
                  </row>
```

. . .

. . .

	<rra></rra>	
	<rra></rra>	
 	<rra></rra>	

<u>Problems</u>

ntop eats a lot of space in the /usr/share/ntop/rrd directory

Yeah, it does.

With the default settings, about 35,292 bytes per counter. And there are lots of counters per host or interface. The usage patterns of the network strongly influence the space needed for the rrds. If you're running things that contact or are contacted by lots of hosts (e.g. a web server, P2P download site, use nmap, etc.), you will create records for a lot of hosts.

For example, these measurements come from a small home LAN, on which I don't run port scans nor use P2P software:

```
# cd /usr/share/ntop/rrd/interfaces/
# du -h --max-depth=1
3.7G ./eth1
2.3G ./eth2
729M ./NetFlow-device
1017M ./eth0
7.7G .
```

If ntop is monitoring an even moderately busy system there can be a huge number of hosts – many 1000s or even millions.

That's why we use the a/b/c/d subdirectory structure to limit the number of files per level in the directory structure. Before that change was made, a number of systems easily exceeded the Linux limit of 32K files in a subdirectory.

Either turn off the plugin if you don't want it, or use the configuration parameters on the plugin to:

- Reduce the amount of data stored for future rrds.
- Set white/black lists to control which hosts are stored in rrds.

Can I purge files?

Sure – just remove the files or entire directory. When displaying the host details, ntop looks in the appropriate subdirectory. If it exists and has files, then the icon for the rrd graphs is displayed. If it's not present, the icon just doesn't appear.

I have old layout files, can I move them around?

Sure – they are just files, so all the normal tools (cp, mv, rm) work. If you move them into the 'right' place, ntop will find them and continue updating them. If ntop doesn't find them, it will create a new file – and there aren't any tools I'm aware of to combine files.

There's also a (*nix) script posted in the user-contributed section on SourceForge, called adjustrrdmodel. This shell script moves the rrd database files from their old positions (e.g. 192.168.1.1/xxxx.rrd) into new ones (e.g. 192/168/1/1/xxxx.rrd). Run with ntop down, in the rrd/<interface>/hosts directory.

WARNING: Have a backup before you run this and read the output messages. STATUS: Unsupported, provided AS IS! It's only been lightly tested. REQUIRES: bash, gawk